Glassware



"Creators of Atmospheres"

Our philosophy: Creators of Atmospheres



Foreword

Welcome to Sempre In & Outdoor Living ("Sempre"), where Belgian craftsmanship meets the beauty of natural, organic design. At Sempre, we are dedicated to designing and creating high-end indoor and outdoor furniture, glassware, and decorative items that exude elegance and sophistication. Each piece we offer embodies a unique look and feel—what we proudly refer to as the "Sempre vibe."

Our success is driven by a team of creative and innovative minds with extensive experience in the industry. Their passion for design and commitment to sustainability allow us to craft pieces that are not only functional but also transformative, setting the stage for inspiring atmospheres and memorable experiences. Whether you are curating a retail space, enhancing a hospitality environment, or elevating your home, our collections are designed to infuse any setting with a sense of natural beauty and timeless style. As you explore this catalogue, you will discover the distinct charm and earthy appeal of our products, each meticulously crafted to enhance the organic elegance of your space.

We invite you to immerse yourself in the world of Sempre, where every piece tells a story of nature, craftsmanship, and a commitment to sustainable excellence.



Table of contents

Glassware



Inspiration



Drinking glasses



Carafes



Vases



Kitchenware



Decorative glassware



How it's made



Good to know

Download the catalogue here














15







How it's made

At Sempre, our glassware is a celebration of European craftsmanship, meticulously handcrafted to create pieces that are both functional and beautiful. Each item is made in Europe by skilled artisans who bring years of experience and dedication to their craft. Our glassware is handblown, ensuring that every piece is truly unique.

The process begins with the selection of premium raw materials which are melted at extremely high temperatures to form molten glass. This molten glass is carefully gathered onto a blowpipe, where our artisans skillfully hand blow each piece, shaping it with precision and care. This intricate process requires both technical expertise and a deep understanding of the material, allowing the glass to take on its final form while still pliable.

After the initial shaping, the glassware undergoes a slow cooling process in an annealing oven, which ensures its strength and durability. Once cooled, each piece is further refined through a hand-cutting process. This final touch, performed by our master

craftsmen, involves carefully cutting the glass to create a naturally formed rim. This handcutting results in a rim that is unique to each piece, adding to the individuality and charm of the glassware.

The subtle variations in thickness, texture, and the naturally formed rim are not just characteristics but the hallmarks of handcrafted excellence. These details make every piece of Sempre glassware one-of-a-kind, offering a distinctive touch that enhances the beauty of any setting.

We believe that our glassware should do more than serve a function—it should tell a story of European artistry, tradition, and timeless elegance. Each piece, with its handblown form and hand-cut rim, is a testament to the care and skill that goes into every step of our process.

Please be advised that the images included in this catalogue are for reference only. As our glassware is handcrafted, there may be differences in colors, shapes, and textures in the final products.

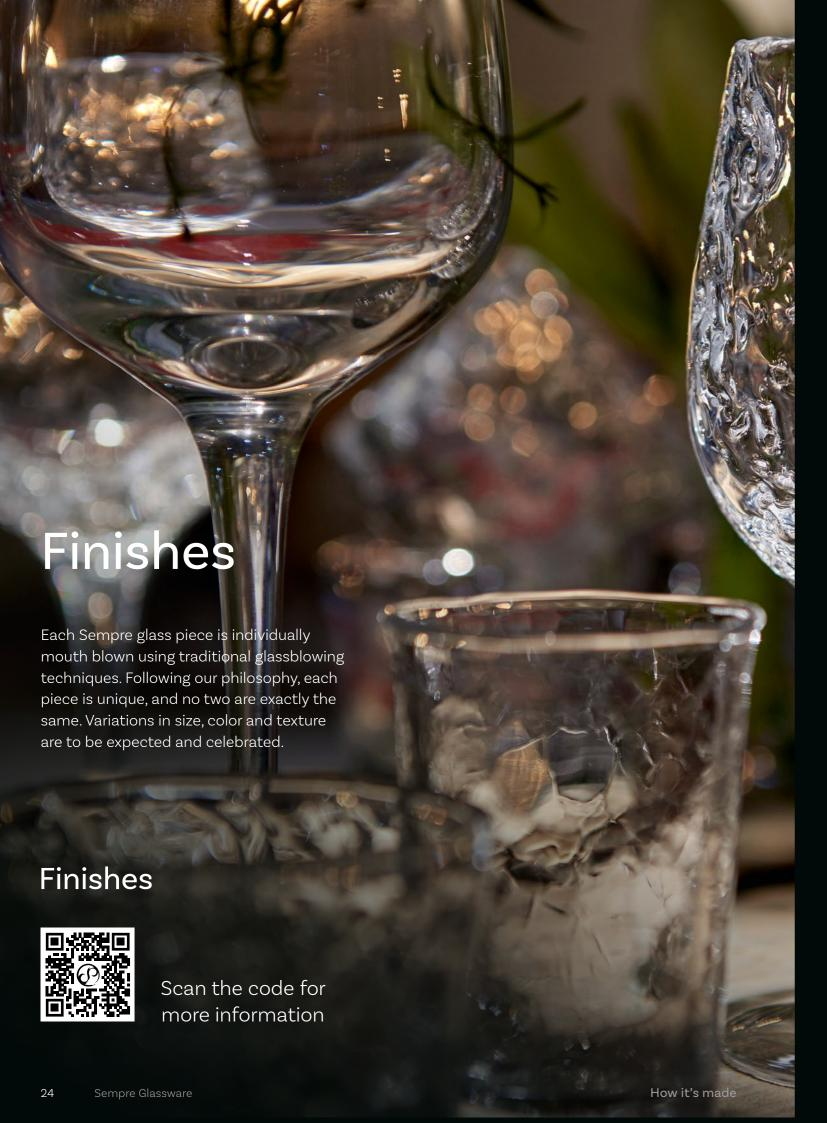








22 Sempre Glassware How it's made How it's made Sempre Glassware



Each product has its characteristics, which are primarily determined by the type of glass. You can choose from three colors and different finishes: from clear to cracklé!



Clear



Grey -GR



Smaragd



Clear snow



Grey snow



Cracklé -CR

How it's made Sempre Glassware



Drinking glasses	28
Carafes	40
Vases	44
Kitchenware	62
Decorative glassware	68

Glassware

Drinking glasses



28 Sempre Glassware Sempre Glassware



Champagne



Finish	Clear	Clear
Code	332M-CL	332L-CL
Volume	100 ml	200 ml
Dimensions (cm)		ø 8 × h.30

Champagne coupe



Finish	Clear	Cracklé	Clear snow
Code	795-CL	795-CR	795-SNCL
Volume	150 ml	150 ml	150 ml
Dimensions (cm)	ø 9 × h.15	ø 9 × h.15	ø 9 × h.15

Brandy



Finish	Clear	Clear
Code	675-CL	676-CL
Volume	600 ml	1000 ml
Dimensions (cm)	ø 12 × h.15	ø 14 × h.17

Martini



Finish	Clear
Code	677-CL
Volume	100 ml
Dimensions (cm)	ø 11 × h.15



Pinok













Finish	Clear	Clear	Clear
Code	761-CL	762-CL	763-CL
Volume	200 ml	400 ml	600 ml
Dimensions (cm)	ø 8 × h.8	ø 8 × h.12	ø 8 × h.16

Finish	Clear snow	Clear snow	Clear snow
Code	761-SNCL	762-SNCL	763-SNCL
Volume	200 ml	400 ml	600 ml
Dimensions (cm)	ø 8 × h.8	ø 8 × h.12	ø 8 × h.16

Finish	Clear
Code	678-CL
Volume	200 ml
Dimensions (cm)	

Finish	Clear
Code	674-CL
Volume	200 ml
	ø 12 × h.12





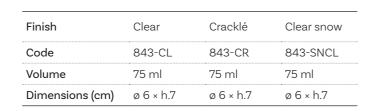








Finish	Cracklé	Cracklé	Cracklé
Code	761-CR	762-CR	763-CR
Volume	200 ml	400 ml	600 ml
Dimensions (cm)	ø 8 × h.8	ø 8 × h.12	ø 8 × h.16





Finish

Code

Volume

Dimensions (cm)

Limoncello

Renato

Renato porto



Clear

672-CL

600 ml

ø 12 × h.10

Clear

673-CL

550 ml

ø 12 × h.14



Clear		

679-CL

50 ml

ø 6 × h.18





Finish	Clear	Clear
Code	680-CL	681-CL
Volume	500 ml	550 ml
Dimensions (cm)		ø 12 × h.30

	Finish	Clear
	Code	794-CL
	Volume	100 ml
	Dimensions (cm)	ø 7,5 × h.15



Finish

Code

Volume

Dimensions (cm)

Tess









Finish	Clear	Clear	Clear	Clear	Clear
Code	937-CL	938-CL	939-CL	940-CL	941-CL
Volume	75 ml	100 ml	125 ml	250 ml	350 ml
Dimensions (cm)	ø 6 × h.6	ø 6 × h.8	ø 6 × h.10	ø 6 × h.11	ø 6 × h.14

Wine glass low

Wine glass high





Finish	Clear	Cracklé	Clear snow
Code	796-CL	796-CR	796-SNCL
Volume	450 ml	450 ml	450 ml
Dimensions (cm)	ø 9,5 × h.20	ø 9,5 × h.20	ø 9,5 × h.20

Clear Finish Cracklé Clear snow Code 797-CL 797-CR 797-SNCL 500 ml 500 ml 500 ml Volume ø 10 × h.25 ø 10 × h.25 Dimensions (cm) ø 10 × h.25

Whiskey

Zion























Finish	Cracklé
Code	577-CL
Volume	250 ml
Dimensions (cm)	ø 9 × h.8

Finish	Clear	Cracklé	Clear snow
Code	798-CL	798-CR	798-SNCL
Volume	50 ml	50 ml	50 ml
Dimensions (cm)	ø 6 × h.6	ø 6 × h.6	ø 6 × h.6

Finish	Clear	Cracklé	Clear snow
Code	799-CL	799-CR	799-SNCL
Volume	100 ml	100 ml	100 ml
Dimensions (cm)	ø 8 × h.6	ø 8 × h.6	ø 8 × h.6

Finish	Clear	Cracklé	Clear snow
Code	818-CL	818-CR	818-SNCL
Volume	120 ml	120 ml	120 ml
Dimensions (cm)	ø 6,5 × h.7	ø 6,5 × h.7	ø 6,5 × h.7

Zion



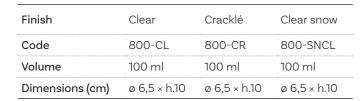












Finish	Clear	Cracklé	Clear snow
Code	802-CL	802-CR	802-SNCL
Volume	200 ml	200 ml	200 ml
Dimensions (cm)	ø 8 × h.12	ø 8 × h.12	ø 8 × h.12













Finish	Clear	Cracklé	Clear snow
Code	803-CL	803-CR	803-SNCL
Volume	400 ml	400 ml	400 ml
Dimensions (cm)	ø 8 × h.13	ø 8 × h.13	ø 8 × h.13

Finish	Clear	Cracklé	Clear snow	
Code	817-CL 817-CR		817-SNCL	
Volume	300 ml	300 ml	300 ml	
Dimensions (cm)	ø 8 × h.16	ø 8 × h.16	ø 8 × h.16	



Carafes



40 Sempre Glassware

Zion











Finish	Clear
Code	591-CL
Volume	1000 ml
Dimensions (cm)	ø 12 × h.30

Finish	Clear	Clear	Clear	Clear
Code	891-CL	892-CL	849-CL	893-CL
Volume	100 ml	300 ml	500 ml	1300 ml
Dimensions (cm)	ø 5,5 × h.13	ø 7 × h.15	ø 8,5 × h.18	ø 11 × h.23,5

Flez






Nick





Finish	Clear	Cracklé
Code	699-CL	699-CR
Volume	1100 ml	1100 ml
Dimensions (cm)	ø 11 × h.29,5	ø 11 × h.29,5



Vases



Sempre Glassware

Angelina



Finish	Clear	Grey	Clear	Grey
Code	720-CL	720-GR	694-CL	694-GR
Dimensions (cm)	ø 20 × h.40	ø 20 × h.40	ø 26 × h.65	ø 26 × h.65

Bob



Finish	Clear	Clear	Clear	Clear	Clear	Clear
Code	213-CL	214-CL	215-CL	216-CL	217-CL	218-CL
Dimensions (cm)	ø 25 × h.16	ø 25 × h.30	ø 25 × h.40	ø 30 × h.19	ø 30 × h.32	ø 30 × h.40











Finish	Clear	Clear
Code	655-CL	656-CL
Dimensions (cm)	ø 25 × h.30	ø 30 × h.35

Finish	Grey cracklé
Code	PG004-GRCR
Dimensions (cm)	12 × 12 × h.12







Finish	Clear	Grey
Code	587-CL	587-GR
Dimensions (cm)	25 × 7 × h.28	25 × 7 × h.28



Vases



Emmanuel



Finish	Clear	Clear	Clear	Grey
Code	540-CL	559-CL	560-CL	560-GR
Dimensions (cm)	ø 32 × h.20	ø 37 × h.40	ø 40 × h.60	ø 40 × h.60

Helena



Finish	Clear	Grey	Grey	Grey
Code	844-CL	844-GR	759-GR	760-GR
Dimensions (cm)	ø 21 × h.20	ø 21 × h.20	ø 20,5 × h.35	ø 26,5 × h.45


Sidonia



Finish	Clear	Clear	Clear	Clear
Code	586-CL	561-CL	562-CL	563-CL
Dimensions (cm)	ø 4 × h.20	ø 6 × h.60	ø 6 × h.70	ø 6 × h.80



Finish	Grey	Grey	Grey
Code	561-GR	562-GR	563-GR
Dimensions (cm)	ø 6 × h.60	ø 6 × h.70	ø 6 × h.80



Kai





Finish	Clear
Code	691-CL
	40 × 10 × h.40

Finish	Clear	Natural bluestone puré
Code	727-CL	5KAI-BP
Dimensions (cm)	ø 24 × h.76	35 × 20 × h.20

Joke



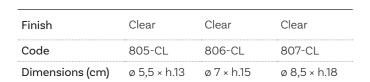
Finish	Clear	Grey	Clear	Grey	Clear	Grey
Code	371-CL	371-GR	372-CL	372-GR	373-CL	373-GR
Dimensions (cm)	ø 28 × h.30	ø 28 × h.30	ø 28 × h.80	ø 28 × h.80	ø 34 × h.80	ø 34 × h.80



Sanna

Sanna

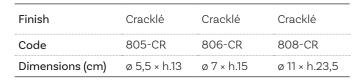




Finish	Clear snow	Clear snow	Clear snow
Code	805-SNCL	806-SNCL	808-SNCL
Dimensions (cm)	ø 5,5 × h.13	ø 7 × h.15	ø 11 × h.23,5

Maddy







Finish	Clear	Clear	Clear
Code	326-CL	327-CL	328-CL
Dimensions (cm)	ø 16 × h.26	ø 18 × h.46	ø 24 × h.76



Louise





Finish	Clear	Clear
Code	537-CL	538-CL
Dimensions (cm)	ø 20 × h.16	ø 30 × h.25

Sanne




Finish	Clear	Clear	Clear	Clear	Clear
Code	732-CL	733-CL	734-CL	735-CL	736-CL
Dimensions (cm)	ø 11 × h.15	ø 11 × h.30	ø 11 × h.45	ø 20 × h.60	ø 20 × h.75



Finish	Grey	Grey	Grey	Grey	Grey
Code	732-GR	733-GR	734-GR	735-GR	736-GR
Dimensions (cm)	ø 11 × h.15	ø 11 × h.30	ø 11 × h.45	ø 20 × h.60	ø 20 × h.75







Sanne pipe



Finish	Clear	Clear	Clear	Grey	Grey	Grey
Code	776-CL	777-CL	778-CL	776-GR	777-GR	778-GR
Dimensions (cm)	ø 4,5 × h.20	ø 5,5 × h.30	ø 6,5 × h.40	ø 4,5 × h.20	ø 5,5 × h.30	ø 6,5 × h.40

Kitchenware



Sempre Glassware

Helena

















Finish	Clear	Clear	Clear	Clear
Code	764-CL	765-CL	766-CL	896-CL
Dimensions (cm)	ø 9 × h.4	ø 15 × h.4,5	ø 17 × h.5	ø 16 × h.6

Finish	Clear	Clear	Clear	Clear
Code	897-CL	898-CL	845-CL	899-CL
Dimensions (cm)	ø 20 × h.6	ø 20 × h.9	ø 28 × h.6	ø 28 × h.10

Zion









Finish	Clear
Code	299-CL
Dimensions (cm)	ø 13 × h.8

Finish	Clear
Code	811-CL
Dimensions (cm)	ø 30 × h.30

Bob with lid











Finish	Clear	Grey	Clear	Clear	Clear
Code	223-CL	223-GR	272-CL	273-CL	274-CL
Dimensions (cm)	ø 8 × h.9,5	ø 8 × h.9,5	ø 11,5 × h.8,5	ø 16,5 × h.8,5	ø 29 × h.8,5







Finish	Clear	Clear	Clear
Code	267-CL	268-CL	269-CL
Dimensions (cm)	ø 14,5 × h.14,5	ø 14,5 × h.18,5	ø 14,5 × h.24,5



Max













Finish	Clear	Clear	Clear	Grey	Grey	Grey
Code	261-CL	262-CL	263-CL	261-GR	262-GR	263-GR
Dimensions (cm)	ø 14 × h.4	ø 17 × h.4,5	ø 18 × h.5	ø 14 × h.4	ø 17 × h.4,5	ø 18 × h.5

Decorative glassware



68 Sempre Glassware

Christmas ball



Finish	Clear	Clear	Clear
Code	647-CL	648-CL	710-CL
Dimensions (cm)	ø 10 × h.10	ø 15 × h.15	ø 30 × h.30

Christmas tree



Finish	Clear	Smaragd	Clear	Smaragd
Code	363-CL	363-SM	365-CL	365-SM
Dimensions (cm)	ø 12,5 × h.14	ø 12,5 × h.14	ø 13,5 × h.18	ø 13,5 × h.18

Bob candle holder



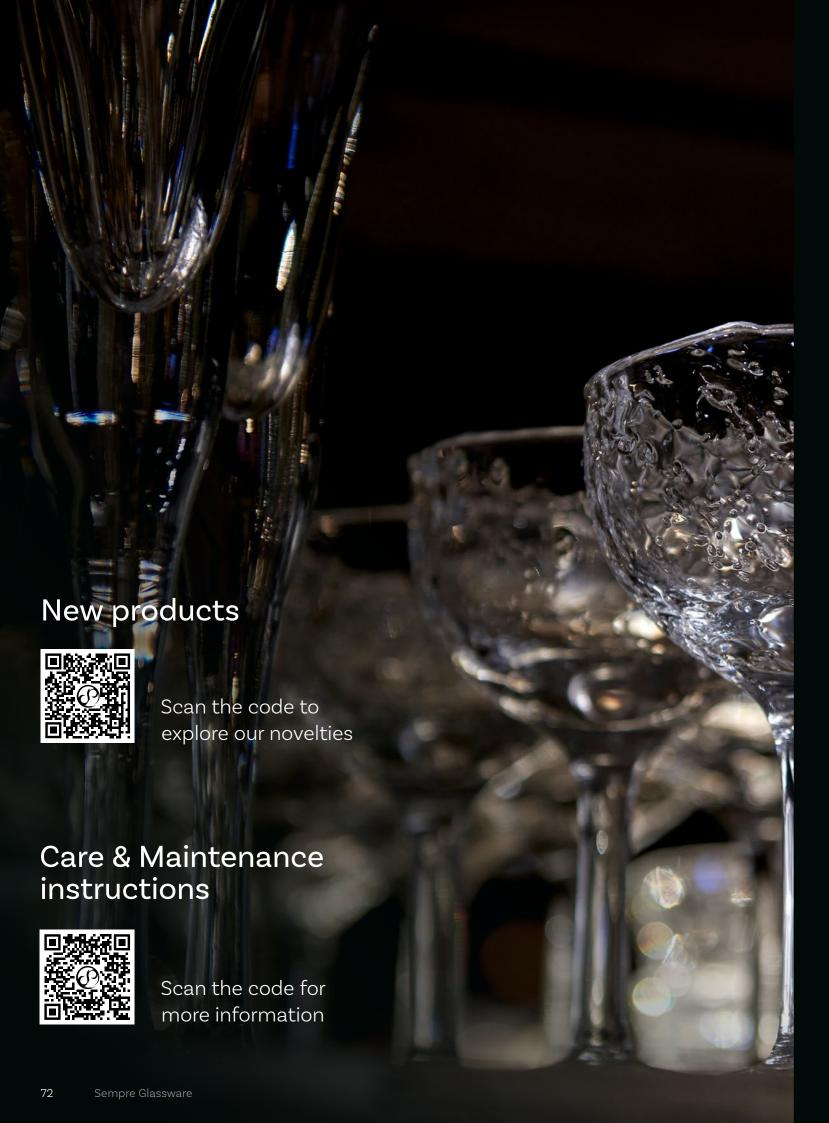
Finish	Clear	Grey
Code	235-CL	235-GR
Dimensions (cm)	ø 25 × h.30	ø 25 × h.30

Rudolf



Finish	Clear
Code	390-CL
Dimensions (cm)	ø 35 × h.48





Good to know



Temperature Sensitivity: Hot vs. Cold

Our handblown glassware is crafted with the utmost care, making each piece a work of art. Unlike industrial glass, this type of glassware is sensitive to sudden temperature changes. Abruptly transitioning from hot to cold, or vice versa, can cause the glass to crack or break. While our standard (clear) finish is suitable for serving hot beverages, we advise against using other finishes for hot drinks to ensure the longevity of your glassware.



A Handling with Caution

Certain items, such as glass tubes, candle holders, and antlers, are carefully glued onto their glass bases. Please be aware that these connections are sensitive to temperature fluctuations and may become detached. Always carry and support these items by their base-never lift them without ensuring the base is fully supported. If detachment occurs despite careful handling, you can easily reattach the pieces using a two-component glass-on-glass adhesive.



Candles

Due to the artisanal production, our candleholders never have the exact same diameter, so it might be necessary to size down the candle's diameter by hand. Don't let the candles burn too closely to the candleholder to prevent the glass from cracking.

Sempre In & Outdoor Living BV

Grensstraat 18
2270 Herenthout (Antwerp)
Belgium
+32 14 28 36 36
info@sempre.be

For further information please visit our website www.sempre.be

Sempre In & Outdoor Living BV reserves the right to change, at any time and without prior warning, the technical specification of any product illustrated in this catalogue. Any reproduction, representation or modification, in full or partly, is expressly prohibited.

